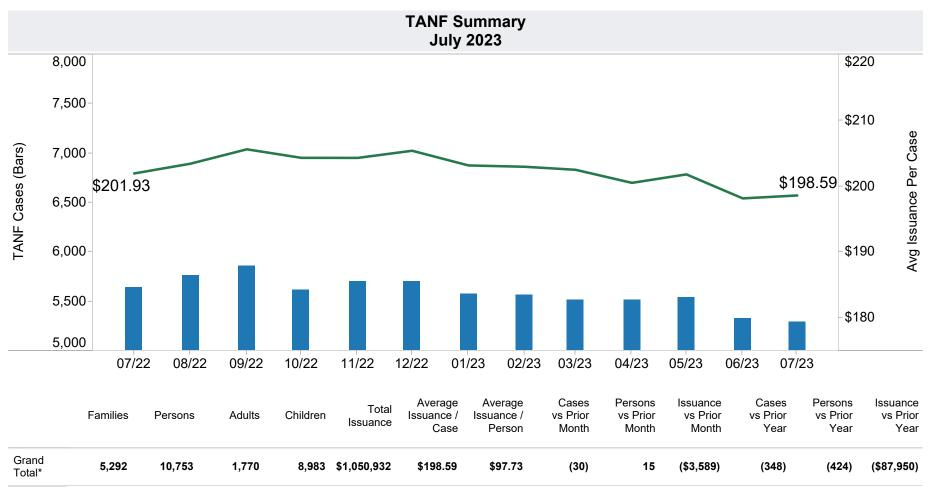


Your Partner For A Stronger Arizona

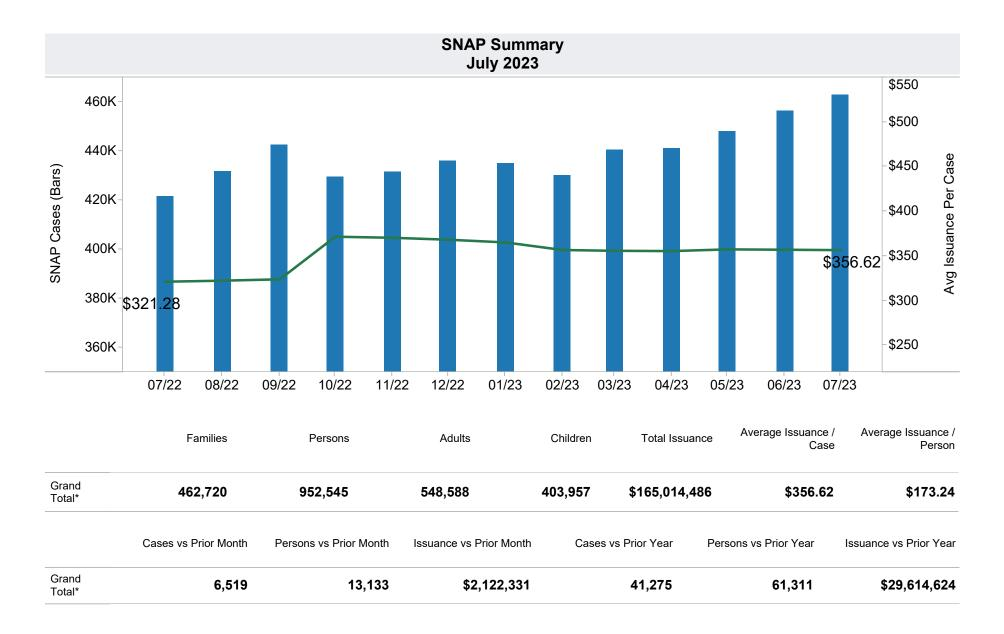
Family Assistance Administration <u>STATISTICAL BULLETIN</u> July 2023

<https://des.az.gov/reports>



*Includes prior month totals

Excludes	Includes	Tribal			
		Tribe	Cases	Recipients	Payments
Grant Diversion totals of: 304 Cases; \$232,863	TANF Child Only: 3,366 Cases; 5,466 Children; \$660,064	Норі	37	91	\$8,750
	Unemployed Two Parent Program: 61 Cases; 305 Recipients; \$18,396	Salt River	34	120	\$9,859
		Grand Total	71	211	\$18,609



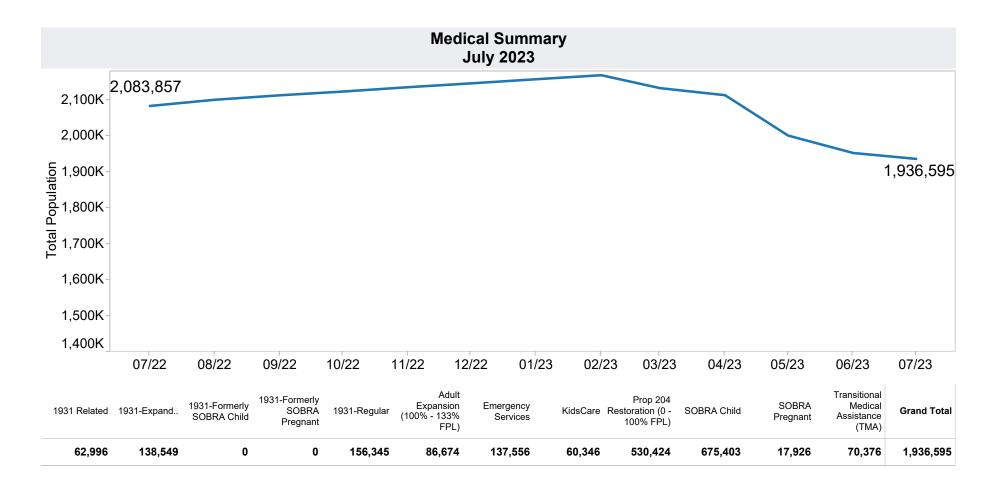
*Includes prior month totals. (2/19 SNAP benefits paid out in 1/19 are included in 2/19 numbers.)

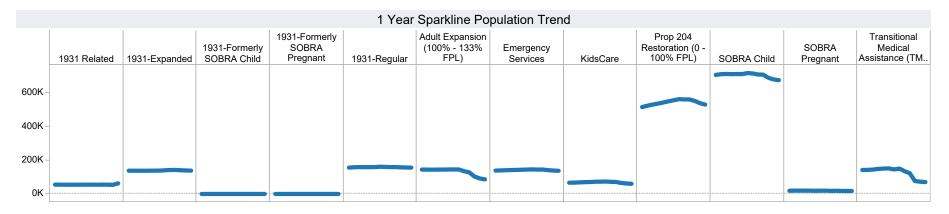
FF Coronavirus Response Act - H.R. 6201 adjustments:

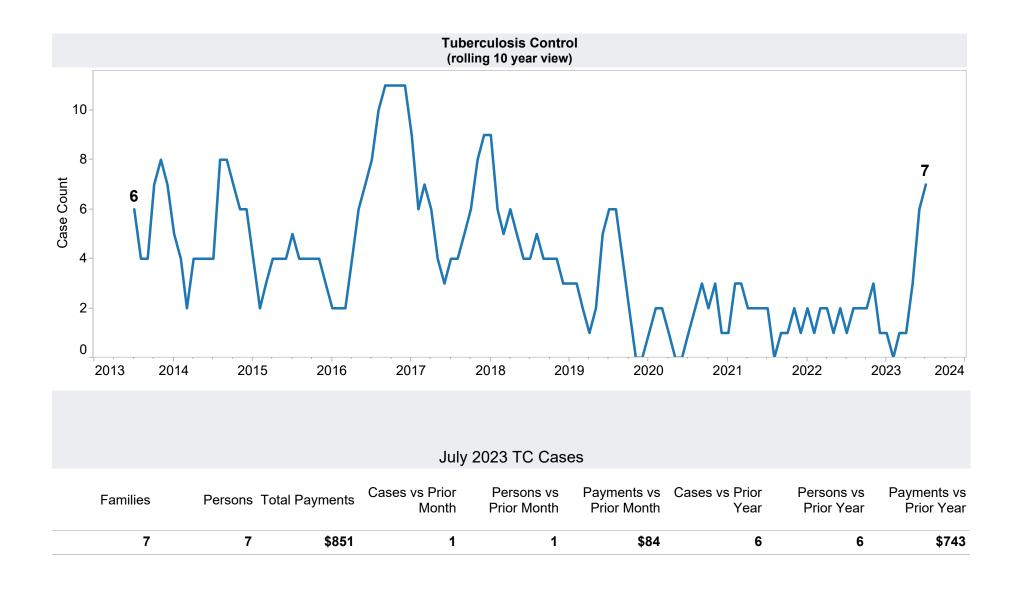
- Includes: The increase in Total Issuance and Average Issuance per Case in October 2022 is due to Cost-of-Living Adjustment.

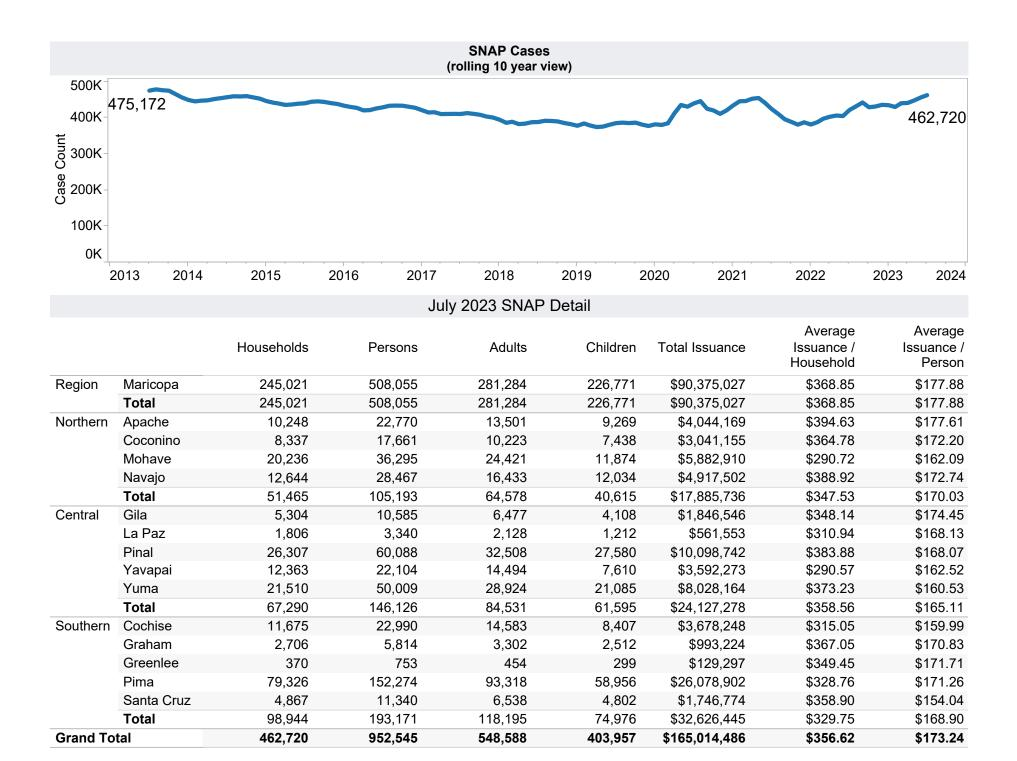
- Excludes: P-EBT (Pandemic School Meals Replacement and Child Care Replacement) Program benefits are not SNAP benefits and are excluded. \$0 issued, 0 families, and 0 children for this month. P-EBT families also receiving SNAP are included in families, persons, and children, but benefits issued are excluded.

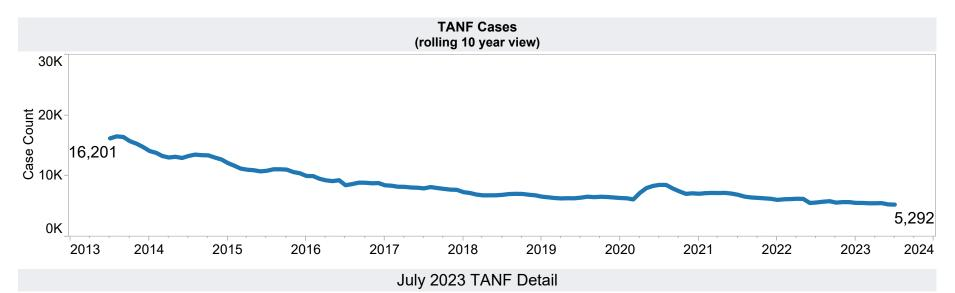
- On 6/19/2023, DBME started receiving claims for replacement of stolen benefits as a result of electronic theft, known as EBT Skimming. Between 7/1/2023 and 7/31/2023, 220 SNAP claims were approved for an issued amount of \$89,136.











		Households	Persons	Adults	Children	Total Issuance	Average Issuance / Household	Average Issuance / Person
Region	Maricopa	2,974	6,331	1,253	5,078	\$588,968	\$198.04	\$93.03
	Total	2,974	6,331	1,253	5,078	\$588,968	\$198.04	\$93.03
Northern	Apache	15	29	6	23	\$2,744	\$182.93	\$94.62
	Coconino	55	106	20	86	\$10,553	\$191.87	\$99.56
	Mohave	204	409	50	359	\$42,219	\$206.96	\$103.22
	Navajo	86	182	24	158	\$18,507	\$215.20	\$101.69
	Total	360	726	100	626	\$74,023	\$205.62	\$101.96
Central	Gila	55	94	13	81	\$10,292	\$187.13	\$109.49
L	La Paz	15	31	5	26	\$2,717	\$181.13	\$87.65
	Pinal	407	800	81	719	\$82,229	\$202.04	\$102.79
	Yavapai	94	156	3	153	\$18,445	\$196.22	\$118.24
	Yuma	150	334	61	273	\$31,164	\$207.76	\$93.31
	Total	721	1,415	163	1,252	\$144,847	\$200.90	\$102.37
Southern	Cochise	136	268	30	238	\$27,456	\$201.88	\$102.45
	Graham	31	58	2	56	\$6,460	\$208.39	\$111.38
	Greenlee	5	8	0	8	\$990	\$198.00	\$123.75
	Pima	1,037	1,886	213	1,673	\$201,859	\$194.66	\$107.03
	Santa Cruz	28	61	9	52	\$6,329	\$226.04	\$103.75
	Total	1,237	2,281	254	2,027	\$243,094	\$196.52	\$106.57
Grand To	tal	5,292	10,753	1,770	8,983	\$1,050,932	\$198.59	\$97.73

TANF Cash Assistance Grant Diversions

Aug-2016 981 79 88 Sep-2016 880 69 7 Oct-2016 803 71 88 Nov-2016 693 78 11 Dec-2016 752 57 7 Jan-2017 621 61 99 Feb-2017 517 43 88 Mar-2017 581 50 88 Apr-2017 661 57 8 May-2017 749 81 10 Jun-2017 762 69 99 Jul-2017 803 55 6 Aug-2017 901 48 5	0 days .8% .1% .8% .3% .6% .3% .6% .6%
Aug-2016 981 79 88 Sep-2016 880 69 7 Oct-2016 803 71 88 Nov-2016 693 78 11 Dec-2016 752 57 7 Jan-2017 621 61 99 Feb-2017 517 43 88 Mar-2017 581 50 88 Mar-2017 661 57 8 May-2017 749 81 10 Jun-2017 762 69 9 Jul-2017 803 55 6 Aug-2017 901 48 5	.1% .8% .3% .6% .3% .6%
Sep-2016 880 69 7 Oct-2016 803 71 8 Nov-2016 693 78 11 Dec-2016 752 57 7 Jan-2017 621 61 9 Feb-2017 517 43 8 Mar-2017 581 50 8 Apr-2017 661 57 8 May-2017 749 81 10 Jun-2017 762 69 9 Jul-2017 803 55 6 Aug-2017 901 48 5	2.8% .8% .3% 2.6% 2.8% 2.3% 2.6%
Oct-2016 803 71 8 Nov-2016 693 78 11 Dec-2016 752 57 7 Jan-2017 621 61 9 Feb-2017 517 43 8 Mar-2017 581 50 8 Apr-2017 661 57 8 May-2017 749 81 10 Jun-2017 762 69 9 Jul-2017 803 55 6 Aug-2017 901 48 5	
Dec-2016 752 57 7 Jan-2017 621 61 9 Feb-2017 517 43 8 Mar-2017 581 50 8 Apr-2017 661 57 8 May-2017 749 81 10 Jun-2017 762 69 9 Jul-2017 803 55 6 Aug-2017 901 48 5	
Jan-2017 621 61 9 Feb-2017 517 43 8 Mar-2017 581 50 8 Apr-2017 661 57 8 May-2017 749 81 10 Jun-2017 762 69 9 Jul-2017 803 55 6 Aug-2017 901 48 5	.8% .3% .6%
Feb-20175174388Mar-20175815088Apr-20176615788May-20177498110Jun-2017762699Jul-20178035566Aug-20179014855	.3% .6%
Mar-2017581508Apr-2017661578May-20177498110Jun-2017762699Jul-2017803556Aug-2017901485	.6%
Apr-2017661578May-20177498110Jun-2017762699Jul-2017803556Aug-2017901485	
May-20177498110Jun-2017762699Jul-2017803556Aug-2017901485	.6%
Jun-2017762699Jul-2017803556Aug-2017901485	
Jul-2017803556Aug-2017901485	.8%
Aug-2017 901 48 5	.1%
	.8%
Sep-2017 797 52 6	.3%
	.5%
	.5%
	.4%
	.1%
	.3%
	.5%
	.0% .5%
1	.5% .9%
5	.9% .1%
	.0%
e	.1%
1	.3% .0%
	.0% .0%
	.0% .1%
	.1%
	.0%
	.2%
	.5%
-	.5%
Jun-2019 645 47 7	.3%
Jul-2019 656 40 6	.1%
	.5%
6	.3%
1	.6%
Nov-2019 535 33 6	.2%
Dec-2019 558 42 7	.5%
Jan-2020 495 43 8	.7%
	.3%
	.7%
1	.8%
	.5%
Jun-2020 197 18 9	.5% .1%
Jun-2020197189Jul-2020166159	.5% .1% .0%
Jun-2020197189Jul-2020166159Aug-2020250228	5.5% 1.1% 0.0% 5.8%
Jun-2020197189Jul-2020166159Aug-2020250228Sep-2020294248	5% .1% .0% .8% .2%
Jun-2020197189Jul-2020166159Aug-2020250228Sep-2020294248Oct-2020387225	5% .1% .0% .8% .2% .7%
Jun-2020197189Jul-2020166159Aug-2020250228Sep-2020294248Oct-2020387225Nov-2020384277	5% .1% .0% .8% .2% .7% .0%
Jun-2020 197 18 9 Jul-2020 166 15 9 Aug-2020 250 22 8 Sep-2020 294 24 8 Oct-2020 387 22 5 Nov-2020 384 27 7 Dec-2020 360 19 5	5% .1% .0% .8% .2% .7% .0% .3%
Jun-2020 197 18 9 Jul-2020 166 15 9 Aug-2020 250 22 8 Sep-2020 294 24 8 Oct-2020 387 22 5 Nov-2020 384 27 7 Dec-2020 360 19 5 Jan-2021 259 18 6	.5% .1% .0% .8% .2% .7% .0% .3%
Jun-2020 197 18 9 Jul-2020 166 15 9 Aug-2020 250 22 8 Sep-2020 294 24 8 Oct-2020 387 22 5 Nov-2020 384 27 7 Dec-2020 360 19 5 Jan-2021 259 18 6 Feb-2021 228 8 3	5% .1% .0% .8% .2% .7% .0% .3% .9% .5%
Jun-2020 197 18 9 Jul-2020 166 15 9 Aug-2020 250 22 8 Sep-2020 294 24 8 Oct-2020 387 22 5 Nov-2020 384 27 7 Dec-2020 360 19 5 Jan-2021 259 18 66 Feb-2021 228 8 3 Mar-2021 166 13 7	.5% .1% .0% .8% .2% .7% .0% .3%
$\begin{array}{c ccccccccccccccccccccccccccccccccccc$	5% .1% .0% .8% .2% .7% .0% .3% .9% .5% .8%
Jun-20201971899Jul-20201661599Aug-20202502288Sep-20202942488Oct-20203872255Nov-20203842777Dec-20203601955Jan-20212591866Feb-2021228833Mar-20211661377Apr-2021146422May-2021175955	5% .1% .0% .8% .2% .7% .0% .3% .9% .5% .8% 7%
Jun-2020 197 18 9 Jul-2020 166 15 9 Aug-2020 250 22 8 Sep-2020 294 24 8 Oct-2020 387 22 5 Nov-2020 384 27 7 Dec-2020 360 19 5 Jan-2021 259 18 66 Feb-2021 228 8 3 Mar-2021 166 13 7 Apr-2021 146 4 2 May-2021 175 9 5 Jun-2021 196 10 5	.5% .1% .0% .8% .2% .7% .0% .3% .9% .5% .8% .7% .1%
$\begin{array}{c ccccccccccccccccccccccccccccccccccc$.5% .1% .0% .8% .2% .7% .0% .3% .9% .5% .8% .7% .1% .5% .6%
Jun-2020 197 18 99 Jul-2020 166 15 99 Aug-2020 250 22 88 Sep-2020 294 24 88 Oct-2020 387 22 55 Nov-2020 384 27 77 Dec-2020 360 19 55 Jan-2021 259 18 66 Feb-2021 228 8 33 Mar-2021 166 13 77 Apr-2021 146 4 22 May-2021 175 9 55 Jun-2021 196 10 55 Jun-2021 197 15 77 Sep-2021 229 18 7	.5% .1% .0% .8% .2% .7% .0% .5% .8% .7% .1% .1% .5% .6% .9%
$\begin{array}{c ccccccccccccccccccccccccccccccccccc$.5% .1% .0% .8% .2% .7% .0% .3% .9% .5% .1% .1% .5% .6% .9% .3%
Jun-20201971899Jul-20201661599Aug-20202502288Sep-20202942488Oct-20203872255Nov-2020384277Dec-20203601955Jan-20212591866Feb-2021228833Mar-2021166137Apr-2021175955Jun-20211961055Jul-2021197157Sep-2021229187Oct-2021233177Nov-2021190147	.5% .1% .0% .8% .2% .7% .0% .3% .9% .5% .1% .1% .5% .6% .9% .3% .4%
$\begin{array}{c ccccccccccccccccccccccccccccccccccc$.5% .1% .0% .8% .2% .7% .0% .3% .9% .5% .8% .7% .1% .5% .6% .9% .3% .4% .5%
$\begin{array}{c ccccccccccccccccccccccccccccccccccc$.5% .1% .0% .8% .2% .7% .0% .3% .9% .5% .6% .9% .5% .6% .9% .3% .4% .5%
$\begin{array}{c ccccccccccccccccccccccccccccccccccc$.5% .1% .0% .8% .2% .7% .0% .3% .9% .5% .8% .7% .1% .5% .6% .9% .5% .5% .5% .5% .5% .5%
$\begin{array}{c ccccccccccccccccccccccccccccccccccc$.5% .1% .0% .8% .2% .7% .0% .3% .9% .5% .6% .9% .5% .6% .9% .5% .5% .5% .5% .5% .5% .5% .5% .5% .5% .5% .5% .5% .7%
$\begin{array}{c ccccccccccccccccccccccccccccccccccc$.5% .1% .0% .8% .2% .7% .0% .3% .9% .5% .8% .7% .1% .5% .5% .5% .5% .5% .5% .5% .5% .5% .5% .5% .5% .5% .7% .7%
$\begin{array}{c ccccccccccccccccccccccccccccccccccc$.5% .1% .0% .8% .2% .7% .0% .3% .9% .5% .6% .9% .5% .6% .9% .5% .5% .5% .5% .5% .5% .5% .5% .5% .5% .5% .5% .5% .7%
$\begin{array}{c ccccccccccccccccccccccccccccccccccc$.5% .1% .0% .8% .2% .7% .0% .3% .9% .5% .6% .9% .5% .6% .9% .5% .5% .5% .5% .5% .5% .5% .5% .5% .5% .5% .7% .7% .7% .7% .7% .7% .7% .9%
$\begin{array}{c ccccccccccccccccccccccccccccccccccc$.5% .1% .0% .8% .2% .7% .0% .3% .9% .5% .6% .9% .5% .6% .9% .5% .5% .7% .7% .7%
$\begin{array}{c ccccccccccccccccccccccccccccccccccc$.5% .1% .0% .8% .2% .7% .0% .3% .9% .5% .6% .9% .5% .6% .9% .5% .6% .9% .5% .7% .7% .7% .7% .7% .7% .7% .7% .0%
$\begin{array}{c ccccccccccccccccccccccccccccccccccc$.5% .1% .0% .8% .2% .7% .0% .3% .9% .5% .6% .9% .5% .6% .9% .5% .6% .9% .5% .7% .0% .5%
$\begin{array}{c ccccccccccccccccccccccccccccccccccc$.5% .1% .0% .8% .2% .7% .0% .3% .9% .5% .6% .9% .5% .6% .9% .5% .5% .7% .9% .7% .7% .7% .7% .7% .7% .7% .7% .7% .7% .7% .7% .9%
$\begin{array}{c ccccccccccccccccccccccccccccccccccc$.5% .1% .0% .8% .2% .7% .0% .3% .9% .5% .6% .9% .5% .6% .9% .5% .6% .9% .7% .9% .7% .9% .7% .9% .7% .9% .7% .9% .7% .9% .3%
Jun-2020 197 18 99 Jul-2020 166 15 99 Aug-2020 250 22 88 Sep-2020 294 24 88 Oct-2020 387 22 55 Nov-2020 384 27 77 Dec-2020 360 19 55 Jan-2021 259 18 66 Feb-2021 228 8 33 Mar-2021 166 13 77 Apr-2021 146 4 22 May-2021 175 9 55 Jun-2021 196 10 55 Jul-2021 197 15 77 Sep-2021 229 18 7 Oct-2021 233 17 7 Nov-2021 190 14 77 Dec-2021 294 22 7 Jan-2022 213 16 7 Jun-2022	.5% .1% .0% .8% .2% .7% .0% .3% .9% .5% .6% .9% .5% .6% .9% .5% .5% .7% .9% .7% .7% .7% .7% .7% .7% .7% .7% .7% .7% .7% .7% .9%
$\begin{tabular}{ c c c c c c c c c c c c c c c c c c c$.5% .1% .0% .8% .2% .7% .0% .3% .9% .5% .6% .9% .5% .6% .9% .5% .6% .9% .7% .9% .7% .9% .7% .9% .7% .9% .7% .9% .7% .9% .3%
$\begin{array}{c c c c c c c c c c c c c c c c c c c $.5% .1% .0% .8% .2% .7% .0% .3% .9% .5% .6% .9% .5% .6% .9% .5% .6% .9% .7% .9% .7% .9% .7% .9% .7% .9% .7% .9% .7% .9% .3%
$\begin{array}{c c c c c c c c c c c c c c c c c c c $.5% .1% .0% .8% .2% .7% .0% .3% .9% .5% .6% .9% .5% .6% .9% .5% .6% .9% .7% .9% .7% .9% .7% .9% .7% .9% .7% .9% .7% .9% .3%
$\begin{tabular}{ c c c c c c c c c c c c c c c c c c c$.5% .1% .0% .8% .2% .7% .0% .3% .9% .5% .6% .9% .5% .6% .9% .5% .6% .9% .7% .9% .7% .9% .7% .9% .7% .9% .7% .9% .7% .9% .3%
$\begin{array}{c c c c c c c c c c c c c c c c c c c $.5% .1% .0% .8% .2% .7% .0% .3% .9% .5% .6% .9% .5% .6% .9% .5% .6% .9% .7% .9% .7% .9% .7% .9% .7% .9% .7% .9% .7% .9% .3%

Note:

1. Updates are provided based on a 180-day lag